PAGE 1/2

TWIN WALL CUBE COB 1×13W (ON/OFF, DALI)



The PRECILUM TWIN WALL COB range brings the TWIN WALL CUBE COB 1x13W to the outdoor world of Wall-Mounted lighting. Bringing the flexibility to outdoor aplication, this lighting fixture is ideally suited to use in the building ilumination. Illumination is possible only UP or common option is UP/DOWN.









PRODUCT SPECIFICATIONS

INPUT VOLTAGE: 230V 50Hz

■ EFFICIENCY: > 92 %

POWER CONSUMPTION: 1×13W COB...15W (up to 1533 lm)

LIFETIME: > 50 000 hoursTHERMAL PROTECTION: yesLED DEVICE: CITIZEN COB

■ LED VARIANTS: 3000K, 4000K, 5000K and other according requirement

■ WEIGHT: 1,42 kg

OPERATING TEMPERATURE: range -20°C to +40°C

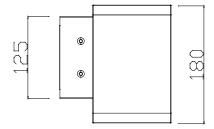
ENVIRONMENT: for OUTDOOR use, IP65

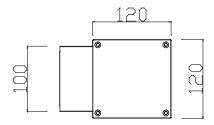
■ HOUSING COLOR: RAL 7015 and other RAL according requirement

MATERIALS: housing-die-cast Aluminium, cover-tempered glass

CONTROL: ON/OFF or DALI

DIMENSIONAL DRAWINGS





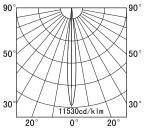
TWIN WALL CUBE COB 1×13W




PAGE 2/2

TWIN WALL CUBE COB 1×13W (ON/OFF, DALI)

PHOTOMETRICS









ACCESSORIES

SEE WEB SITE

CONNECTION

SERIAL CONNECTION MUST BE DONE BY CERTIFIED ELECTRICIAN