























(for 12,24,48 Blank Type only)

(except for DA-Type)

Features

- · Constant Voltage PWM style output with frequency 1.47kHz
- Plastic housing with class II design
- · Built-in active PFC function
- · Class 2 power unit
- No load power consumption <0.5W
- Fully encapsulated with IP67 level
- Function: 3 in 1 dimming(dim-to-off); DALI
- Typical lifetime>50000 hours
- 5 years warranty

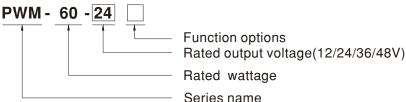
Applications

- · LED strip lighting
- · Indoor LED lighting
- LED decorative lighting
- · LED architecture lighting
- Type "HL" for use in Class I, Division 2 hazardous (Classified) location.

Description

PWM-60 series is a 60W LED AC/DC LED driver featuring the constant voltage mode with PWM style output, which is able to maintain the brightness homogeneity when driving all kinds of LED strips. PWM-60 operates from 90~305VAC and offers models with different rated voltage ranging between 12V and 48V. Thanks to the high efficiency up to 90%, with the fanless design, the entire series is able to operate for -40 $^{\circ}$ C ~ +85 $^{\circ}$ C case temperature under free air convection. The entire series is rated with IP67 ingress protection level and is suitable to work for dry, damp or wet locations. PWM-60 is equipped with dimming function that varies the duty cycle of the output, providing great flexibility for LED strips applications.

Model Encoding



Type	IP Level	Function	Note
Blank	IP67	3 in 1 dimming function (0~10Vdc, 10V PWM signal and resistance)	In stock
DA	IP67	DALI control technology.(for 12V/24V with DA type only)	In stock

SPECIFICATION

MODEL		PWM-60-12 □	PWM-60-24□	PWM-60-36 □	PWM-60-48 □		
	DC VOLTAGE	12V	24V	36V	48V		
	RATED CURRENT	5A	2.5A	1.67A	1.25A		
	RATED POWER	60W	60W	60.12W	60W		
	DIMMING RANGE	0 ~ 100%					
	PWM FREQUENCY (Typ.)	1.47kHz					
	SETUP, RISE TIME Note.2	500ms, 80ms/ 115AC or 230VAC					
	HOLD UP TIME (Typ.)	16ms/115VAC or 230VAC					
INPUT	VOLTAGE RANGE Note.3	90 ~ 305VAC 127 ~ 431VDC (Please refer to "STATIC CHARACTERISTIC" section)					
	FREQUENCY RANGE	47 ~ 63Hz					
	POWER FACTOR (Typ.)	PF>0.97/115VAC, PF>0.95/230VAC, PF>0.92/277VAC @ full load (Please refer to "POWER FACTOR (PF) CHARACTERISTIC" section)					
	TOTAL HARMONIC DISTORTION	THD< 20%(@load≧60%/115VAC, 230VAC; @load≧75%/277VAC) (Please refer to "TOTAL HARMONIC DISTORTION" section)					
	EFFICIENCY (Typ.)	86%	89%	90%	90%		
	AC CURRENT (Typ.)	0.8A / 115VAC 0.4A / 2					
	INRUSH CURRENT (Typ.)	COLD START 50A(twidth=270µs measured at 50% lpeak) at 230VAC; Per NEMA 410					
	MAX. NO. of PSUs on 16A CIRCUIT BREAKER	9 units (circuit breaker of type B) / 16 units (circuit breaker of type C) at 230VAC					
	LEAKAGE CURRENT	<0.25mA / 277VAC					
	NO LOAD POWER CONSUMPTION	N <0.5W					
	OVERLOAD	108 ~ 130% rated output power					
	OVEREDAD	Hiccup mode, recovers automatically after fault condition is removed					
	SHORT CIRCUIT	Shut down o/p voltage, re-power on to recover					
PROTECTION	OVER VOLTAGE	15 ~ 17V	28 ~ 34V	41 ~ 46V	54 ~ 60V		
	OVERVOLIAGE	Shut down o/p voltage, re-power on to recover					
	OVER TEMPERATURE	Shut down o/p voltage, re-power on to recover					
_	WORKING TEMP.	Tcase=-40 ~ +85°C (Please refer to "OUTPUT LOAD vs TEMPERATURE" section)					
	MAX. CASE TEMP.	Tcase=+85°C					
	WORKING HUMIDITY	20 ~ 95% RH non-condensing					
ENVIRONMENT	STORAGE TEMP., HUMIDITY	' -40 ~ +80°C, 10 ~ 95% RH					
	TEMP. COEFFICIENT	±0.03%/°C (0 ~ 50°C)					
	VIBRATION	10 ~ 500Hz, 5G 12min./1cycle, period for 72min. each along X, Y, Z axes					
	SAFETY STANDARDS Note.5	UL8750(type "HL") (except for DA-Type), UL879(for 12V,24V Blank Type only), CSA C22.2 No. 250.13-12; ENEC EN61347-1, EN61347-2-13 independent, EN62384, IP67,BIS IS15885(for 12,24,48 Blank Type only), EAC TP TC 004, GB19510.1, GB19510.14 approved; Design refer to EN60335-1					
SAFETY & EMC	DALI STANDARDS	Comply with IEC62386-101, 102, 207 for DA-Type only, Device type 6(DT6)					
	WITHSTAND VOLTAGE	I/P-O/P:3.75KVAC					
	ISOLATION RESISTANCE	I/P-O/P:100M Ohms / 500VDC / 25°C/ 70% RH					
	EMC EMISSION Note.6	Compliance to EN55015, EN6	61000-3-2 Class C (@load≥6	0%) ; EN61000-3-3,GB17743 a	and GB17625.1,EAC TP TC 020		
	EMC IMMUNITY	Compliance to EN61000-4-2,	3,4,5,6,8,11; EN61547, light in	ndustry level (surge immunity l	ine-Line 2KV),EAC TP TC 020		
OTHERS	MTBF	996K hrs min. Telcordia S	SR-332 (Bellcore); 271.0	03K hrs min. MIL-HDBK-2	17F (25°C)		
	DIMENSION	150*53*35mm (L*W*H)					
	PACKING	0.49Kg;30pcs/15.7Kg/1.0CL	JFT				
NOTE	1. All parameters NOT specially mentioned are measured at 230VAC input, rated current and 25°C of ambient temperature. 2. De-rating may be needed under low input voltages. Please refer to "STATIC CHARACTERISTIC" sections for details. 3. Length of set up time is measured at first cold start. Turning ON/OFF the driver may lead to increase of the set up time. 4. The driver is considered as a component that will be operated in combination with final equipment. Since EMC performance will be affected by the complete installation, the final equipment manufacturers must re-qualify EMC Directive on the complete installation again. 5. This series meets the typical life expectancy of >50,000 hours of operation when Tcase, particularly (c) point (or TMP, per DLC), is about 75°C or less. 6. Please refer to the warranty statement on MEAN WELL's website at http://www.meanwell.com 7. The ambient temperature derating of 3.5°C/1000m with fanless models and of 5°C/1000m with fan models for operating altitude higher than 2000m(6500ft) and the proof function installation caution, please refer our user manual before using. https://www.meanwell.com/Upload/PDF/LED_EN.pdf						

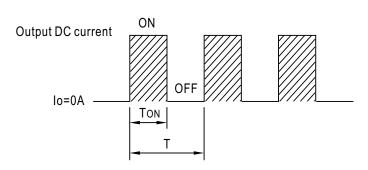
UL2464 18AWG×2C(Vo+,Vo-) UL2464 22AWG×2C(DIM+.DIM-)

AC/L(Brown) AC/N(Blue) SJTW 18AWG×2C

- *** Dimming principle for PWM style output**
- Dimming is achieved by varying the duty cycle of the output current.

* DIM+ for Blank-Type DA+ for DA-type * *DIM- for Blank-Type DA- for DA-type NOTE: DA Type is no distinction between "+" and "-" poles

Vo+(Red) Vo-(Black) DIM+(Blue)* DIM-(White)

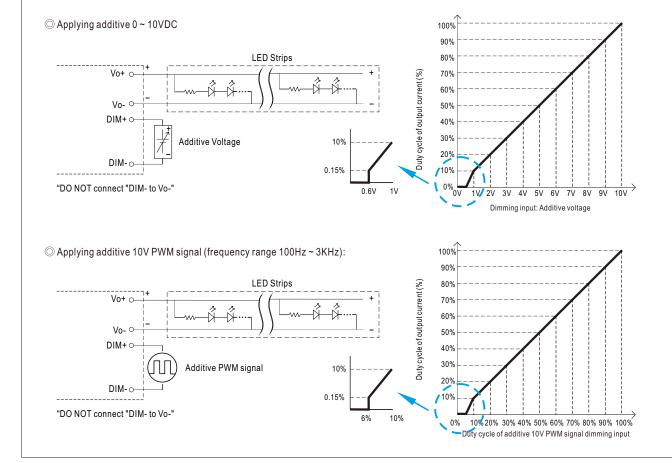


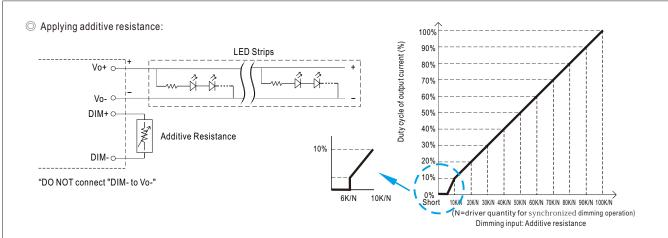
Duty cycle(%) =
$$\frac{TON}{T} \times 100\%$$

Output PWM frequency: 1.47kHz fixed (Typ.)

% 3 in 1 dimming function (for Blank-Type)

- · Apply one of the three methodologies between DIM+ and DIM-: 0 ~ 10VDC, or 10V PWM signal or resistance.
- Dimming source current from power supply: $100\mu A$ (typ.)



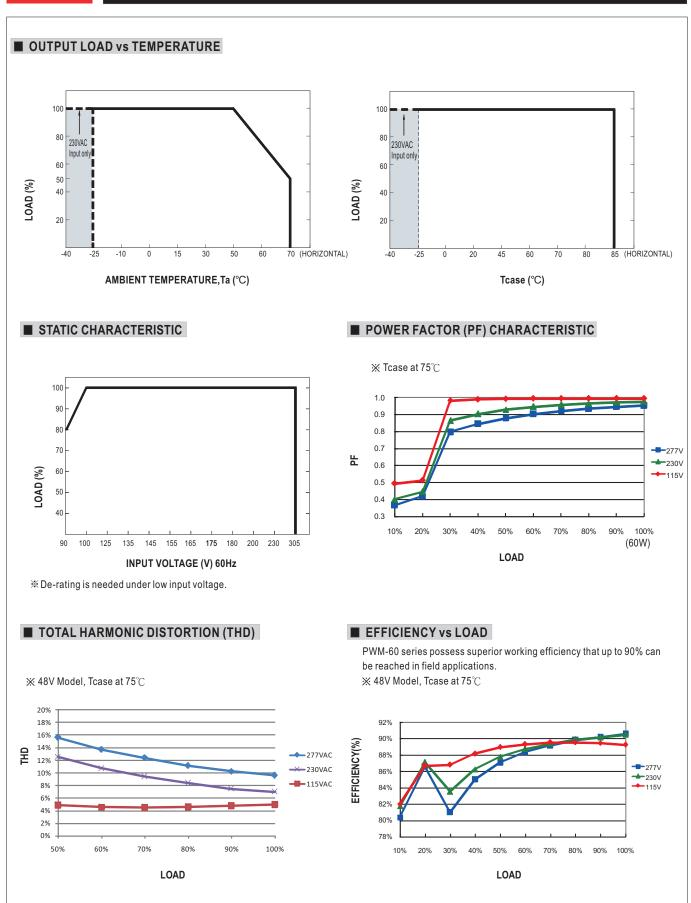


Note: 1. Min. duty cycle of output current is about 6% and the output current is not defined when 0% < Iout < 6%.

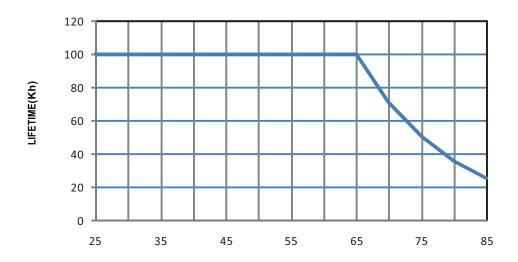
2. The duty cycle of output current could drop down to 0% when dimming input is about 0kΩ or 0Vdc, or 10V PWM signal with 0% duty cycle.

X DALI Interface (primary side; for DA-Type)

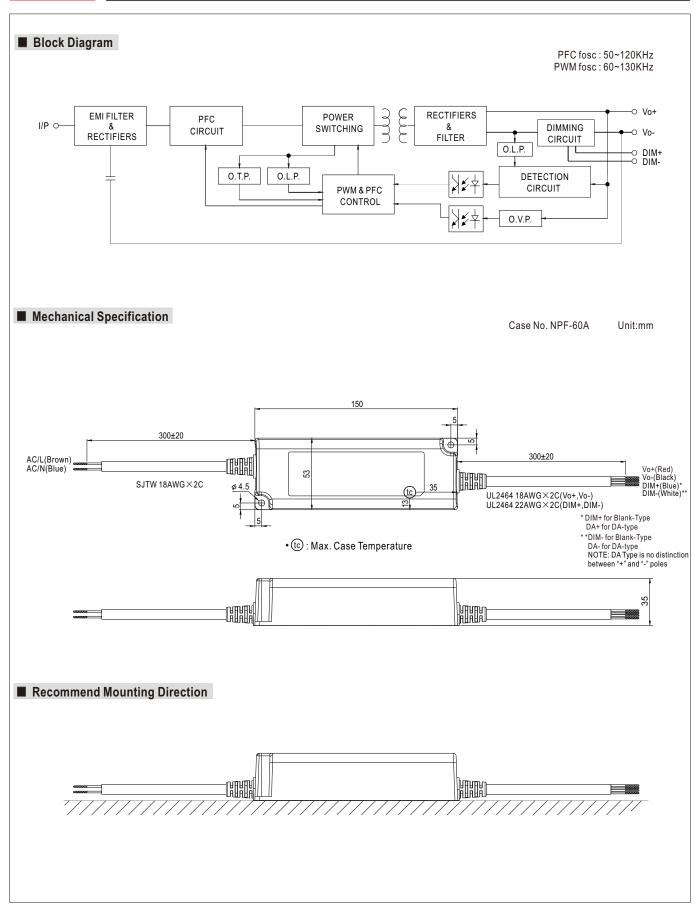
- · Apply DALI signal between DA+ and DA-.
- DALI protocol comprises 16 groups and 64 addresses.
- First step is fixed at 0.2% of output



■ LIFE TIME



Tcase ($^{\circ}\!\mathbb{C}$)



■ Installation Manual © Connection for Blank-type AC/L(BROWN) AC/N(BLUE) Vo+(RED) Vo-(BLACK) DIM+(BLUE) 0~10Vdc or 10V PWM or resistance Dimmer or DALI Dimmer

○Cautions

- Before commencing any installation or maintenance work, please disconnect the power supply from the utility. Ensure that it cannot be re-connected inadvertently!
- Keep proper ventilation around the unit and do not stack any object on it. Also a 10-15 cm clearance must be kept when the adjacent device is a heat source.
- Mounting orientations other than standard orientation or operate under high ambient temperature may increase the internal component temperature and will require a de-rating in output current.
- Current rating of an approved primary /secondary cable should be greater than or equal to that of the unit. Please refer to its specification.
- For LED drivers with waterproof connectors, verify that the linkage between the unit and the lighting fixture is tight so that water cannot intrude into the system.
- For dimmable LED drivers, make sure that your dimming controller is capable of driving these units.PWM series require 0.15mA each unit.
- Tc max. is identified on the product label. Please make sure that temperature of Tc point will not exceed limit.
- DO NOT connect "DIM- to Vo-".
- Suitable for indoor use or outdoor use without direct sunlight exposure. Please avoid immerse in the water over 30 minutes.
- The power supply is considered as a component that will be operated in combination with final equipment. Since EMC performance will be affected by the complete installation, the final equipment manufacturers must re-qualify EMC Directive on the complete installation again.
- For more information about installation, Please refer to : http://www.meanwell.com/manual.html for details.